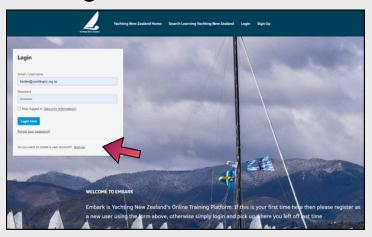
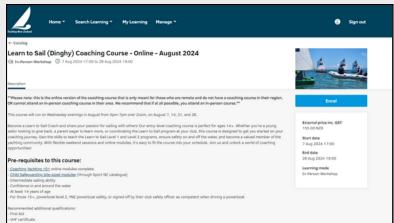
Embark - a guide to Yachting New Zealand's online learning platform

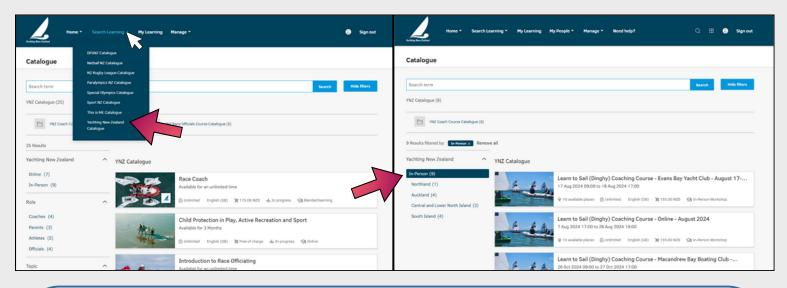
Getting Started





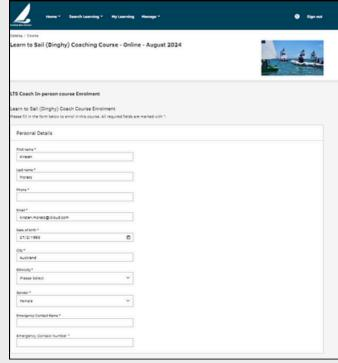
- You can access <u>Embark</u> through the Yachting New Zealand (YNZ) website yachtingnz.org.nz by going to the <u>course</u> <u>schedule</u> page. Click on any of the links or the course you want to sign up for.
- If you haven't used our online learning platform before you will need to create a new user account.
- If you have a login for the YNZ website, it WILL NOT work on Embark however we recommend you use the same one to make it easier to remember.

Navigating the course catalogue

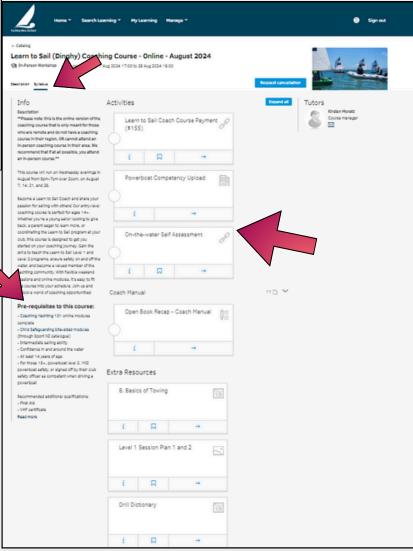


- Within the Yachting NZ course catalogue you will see all in person and online courses, as well as a selection of relevant Sport NZ online courses.
- If you want to narrow your search, you can select 'Coach Course Catalogue' or 'Race Officials Catalogue' above the courses, or select the In-Person or Online options to the left. From there, you can further narrow it down by region.

Signing up for a coaching course



- When you click 'Enrol' on the course you want to sign up for, you will need to be signed in to Embark.
- The course will then ask you for your enrollment details including emergency contact info.
- The most common issue with this process is that if you forget to fill in your ethnicity it will not let you sign up.



 When you sign up, you will need to do several things before the course starts.

- Click on 'Syllabus' to see all the course materials.
- Before you arrive at the course, you will need to complete payment, on-water assessment, and your powerboat competency training at your club.
- If you haven't already, you will also need to complete the online course <u>Coaching Yachting</u> <u>101</u> in the YNZ course catalogue.

Any questions or issues? Contact our Coach Development Manager at kirsten@yachtingnz.org.nz

